# General Meeting Arizona Parents Commission on Drug Education and Prevention

Wednesday, Jan. 9, 2019 10 AM - Noon State Capitol Executive Tower 2<sup>nd</sup> Floor Conference Room






#### **Arizona Youth Survey**

#### Catie Clark


Statistical Analysis Center Director Arizona Criminal Justice Commission





# Arizona Criminal Justice Commission

2018 Arizona Youth Survey Highlights



# The Arizona Youth Survey (AYS)

Background



# Arizona Youth Survey (AYS)

- The Arizona Youth Survey (AYS), mandated by A.R.S. §41-2416, is a biennial survey of 8<sup>th</sup>, 10<sup>th</sup>, and 12<sup>th</sup> grade students in all 15 counties in Arizona.
- The survey asks youth about their experiences with topics such as substance use, school safety, bullying, gang activity, and other problematic behaviors, as well as the risk and protective factors that influence the prevalence of these behaviors.
- The AYS is grounded in empirically driven and research-based theories of youth development, and provides a wealth of information that is used to improve the circumstances in which all Arizona youth live and learn.
- For years, the AYS has been utilized by a number of coalitions, non-profit agencies, government agencies, Regional Behavioral Health Authorities (RBHA), local school districts, and state universities in order to:
  - Identify the nature and extent of various problem behaviors;
  - Assess the performance of prevention and intervention efforts;
  - Guide program and policy decisions that affect prevention and intervention efforts;
  - Design and implement a new program and/or policy; and
  - Apply for competitive funding opportunities to solve a variety of problem behaviors.



## Design of the Survey

- The AYS is administered by teachers or other administrators in each school. Staff at the Arizona Criminal Justice Commission (ACJC) have designed a quick, easy survey process for all schools involved.
- Important facts to note:
  - The survey is **anonymous**. No student-identifying information is collected for the survey.
  - Student participation is **completely voluntary**. Not only are parents/guardians able to decline approval for their student(s) to participate in the survey, but students are also given the ability to opt-out of completing the survey at any time in the process.
  - Participation in the AYS is **completely free** for schools. The ACJC provides all materials needed to distribute and return surveys for analysis.
  - The survey is available through **online or paper-pencil formats**, and takes about 45 minutes to complete.
  - Schools **select the specific day** in which the survey will be administered to their students.
  - In recognition of the valuable information provided by the AYS, the legislature has exempted it from state requirements mandating the use of active parental consent forms. Thus, the AYS uses **passive parental consent forms** which allow a parent to opt their student out of participating in the survey.



# What kinds of questions

- The survey covers a variety of topics including:
  - Substance Use
  - Gang Involvement
  - Problematic Behaviors (Impaired Driving, Gambling, etc.)
  - School Experiences and Interactions
  - Bullying
  - Family / Household Interactions
  - Goal-Setting and Future Orientation
  - Risk and Protective Factors (RPFs)
  - Other Contextual Factors

#### ARIZONA YOUTH SURVEY

- 1. Thank you for agreeing to participate in this survey. The purpose of this survey is to learn how students in our schools feel about their community, family, peers, and school. The survey also asks about health behaviors.
- 2. The survey is completely voluntary and anonymous. DO NOT put your name on the questionnaire. 3. This is not a test, so there are no right or wrong answers. We would like you to work quickly so you can finish.
- 4. All of the questions should be answered by completely filling in one of the answer spaces. If you do not find an answer that fits exactly, use the one that comes closest. If any question does not apply to you, or you are not sure what it means, just leave it blank. You can skip any question that you do not wish to answer.
- Please answer each question by completely filling in the oval with a #2 pencil.

. County:	2. Type:	3. District:	4. District Site:	cher/survey assistan 5. Student's Zip Code:
00 00 00 00	00	@@ @@	000	Zip Code:
000 000 000 000 000 000 000	(2) (2) (3) (3)	00	000	$\begin{array}{c} 0 & 0 & 0 & 0 \\ 0 & 0 & 0 & 0 \\ 0 & 0 &$
(C)	00	(I) (I) (I) (I) (I) (I)	0000	
<b>O</b> O	999	(T)	9000	00000 00000 00000

Reserve

In country

Overseas - not in a combat zone Overseas – in a combat zone

				(I)(I)(I)	00000
	6. Are you: MALE 7. How old are you?	LEWICE		14. What is the highest level by your mother?	of education completed
Spring trend	○ 10 or younger ○ 12 ○ 11 ○ 13	0 14 0 16 0 15 0 17	18 19 or older	Some high school	Completed 4 year of (Bachelor's Degree Graduate or Profess
360	8. What grade are you in?  6th 7th 8th	○ 9th ○ 10th	○ 11th ○ 12th	or GED Some college Completed community college or technical school	(e.g., Master's, Ph
1	Redu	ree or reduced cost lunch at school?  Reduced cost lunch Neither		15. What, if any, is the current military status of your parent(s)? (Mark all that apply	
	Are you Hispanic or Latin     What is your race? (Mark of American Indian or Alask	all that south	□ No	Neither of my parents have ever been in the milital Active Duty In country Overseas – not in a combat zon Overseas – in a combat zone	

Black or African American Hawaiian or Other Pacific Islande

# AYS Data Highlights

#### 2018 Arizona Youth Survey

48,708 students from 245 schools across Arizona All 15 counties represented

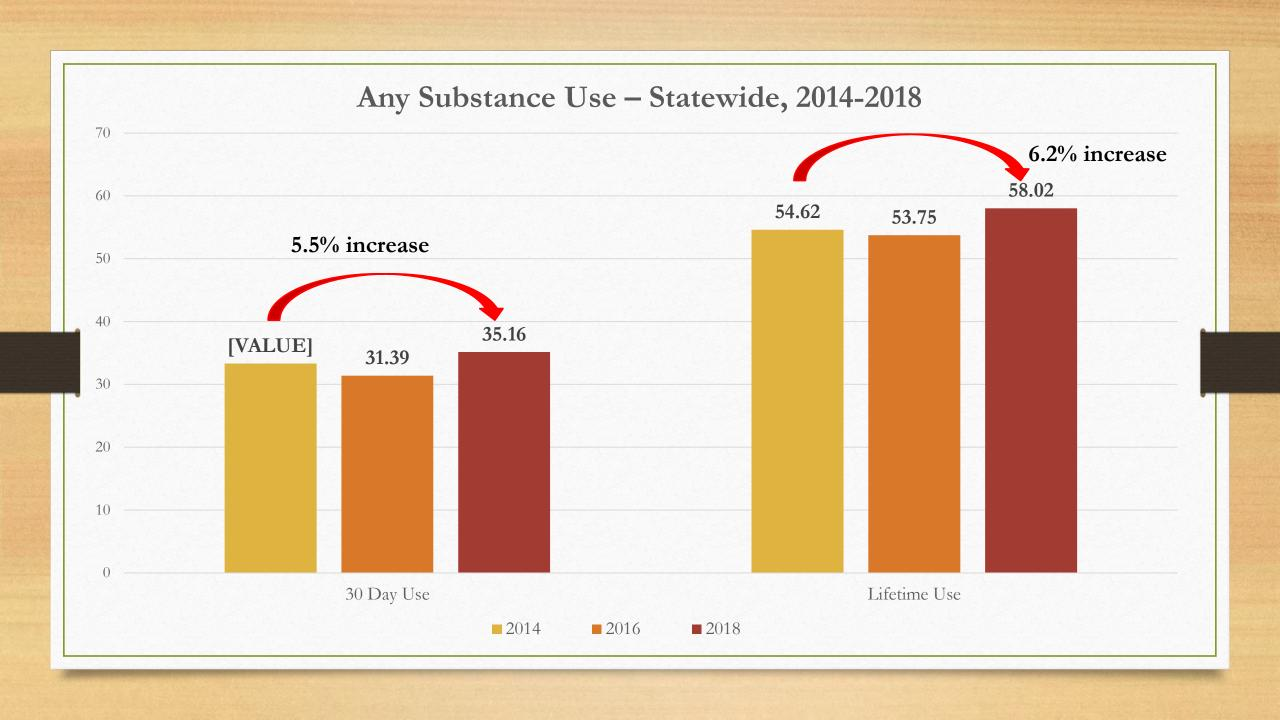
2016 AYS: 57,170 students from 249 schools

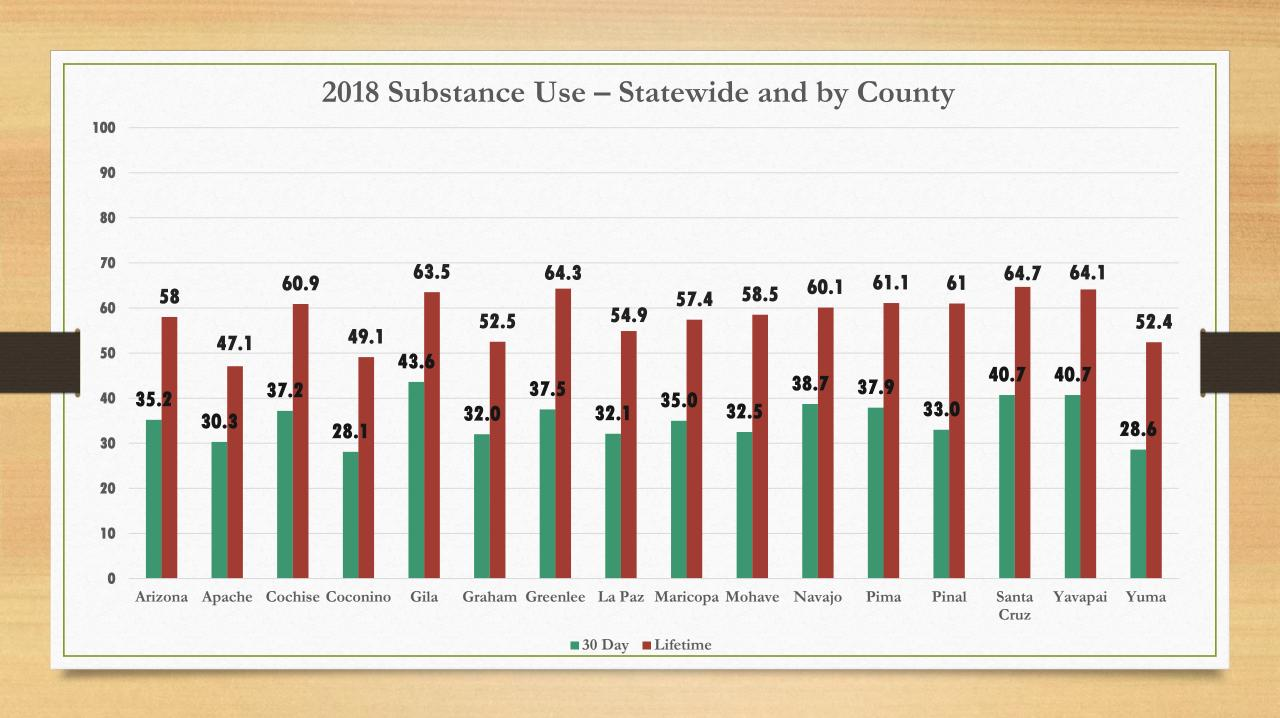
2014 AYS: 48,244 students from 243 schools

	AYS	NCES				
Gender						
Male	50%	51%				
Female	50%	49%				
Race/Ethnicity						
American	3.4%	4.6%				
Indian						
Asian/Pacific	3.1%	3.1%				
Islander						
Black	4.8%	5.6%				
Hispanic	46.6%	44.0%				
Multi-Racial	4.6%	2.1%				
White	37.6%	40.6%				

# Any Substance Use

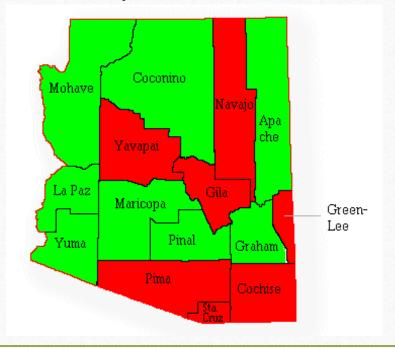
30 Day and Lifetime



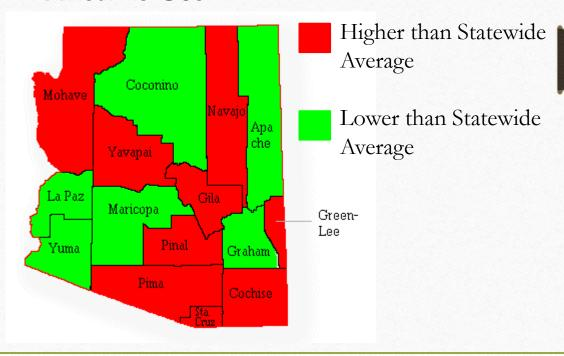


# 2018 County Use Compared to Statewide Average

• 30 Day Use

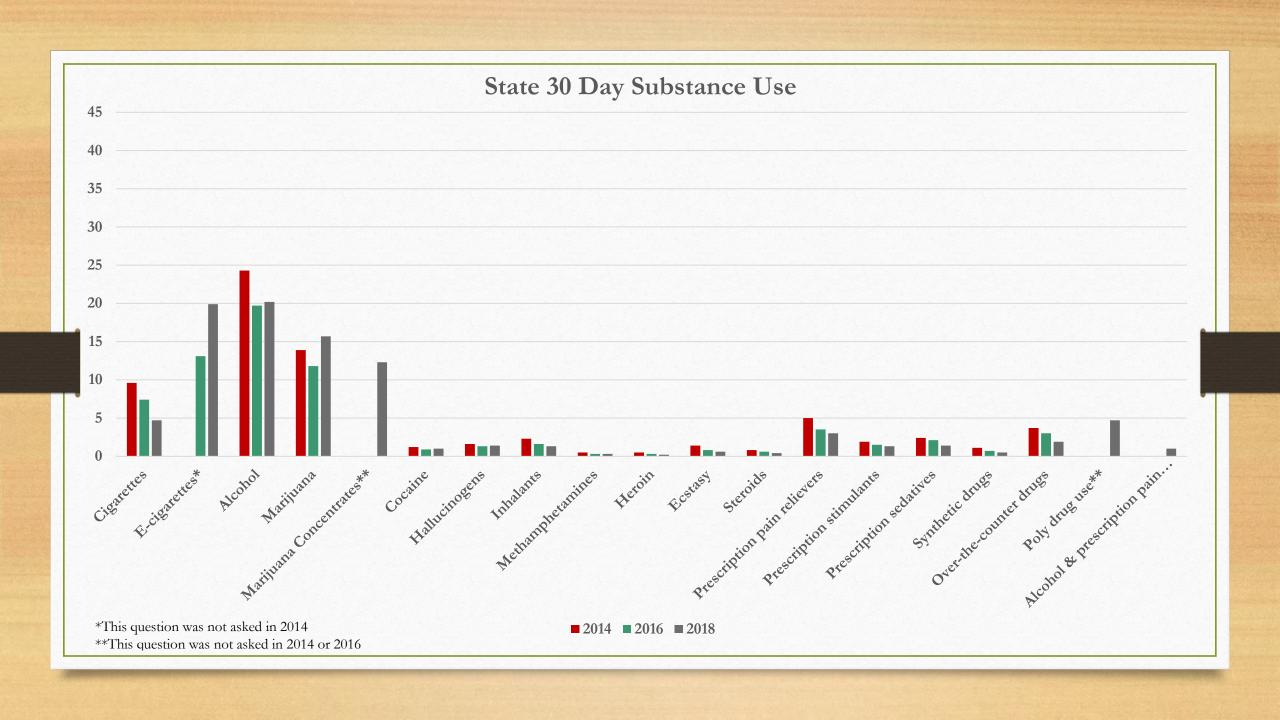


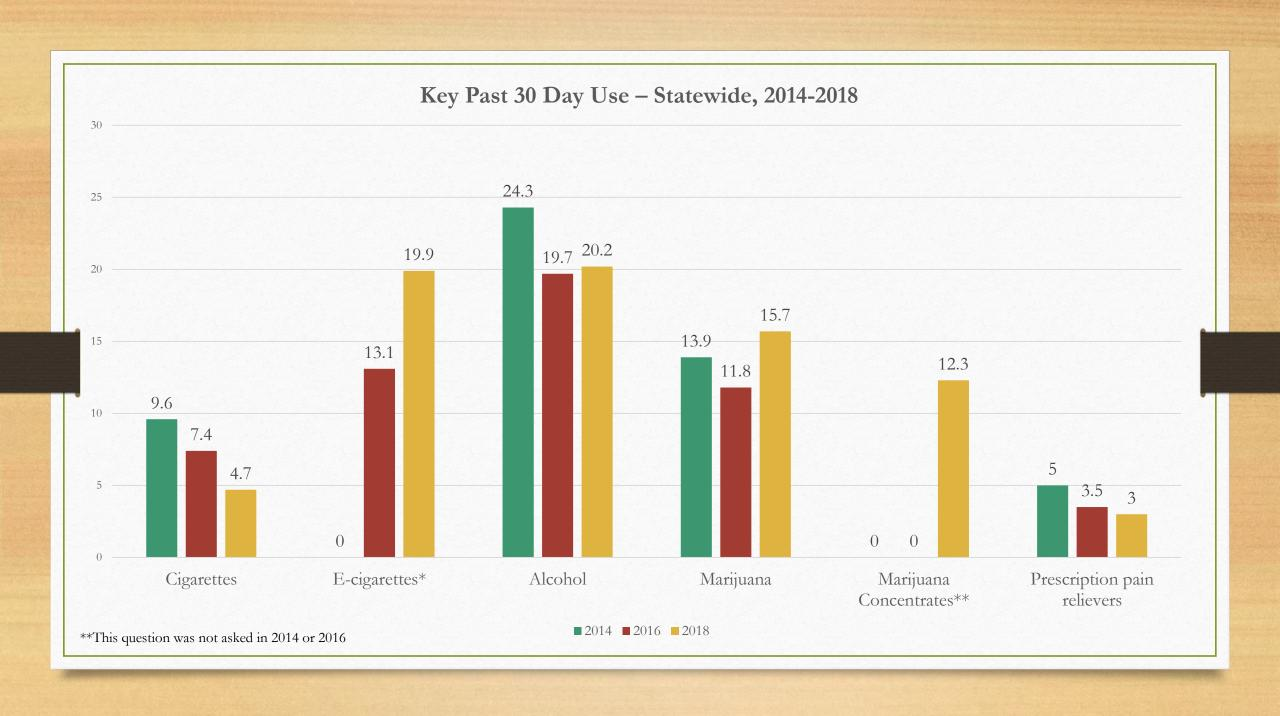
Lifetime Use

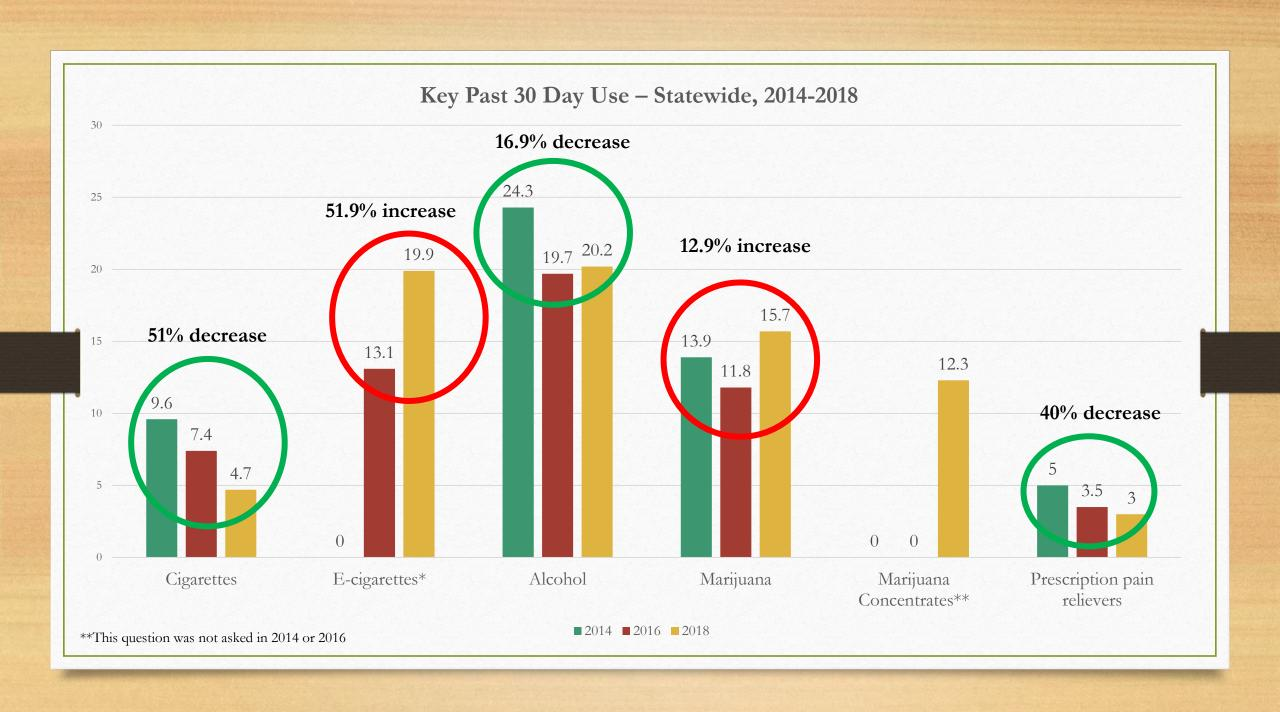


# 2018 Past 30 Day Use

By Substance

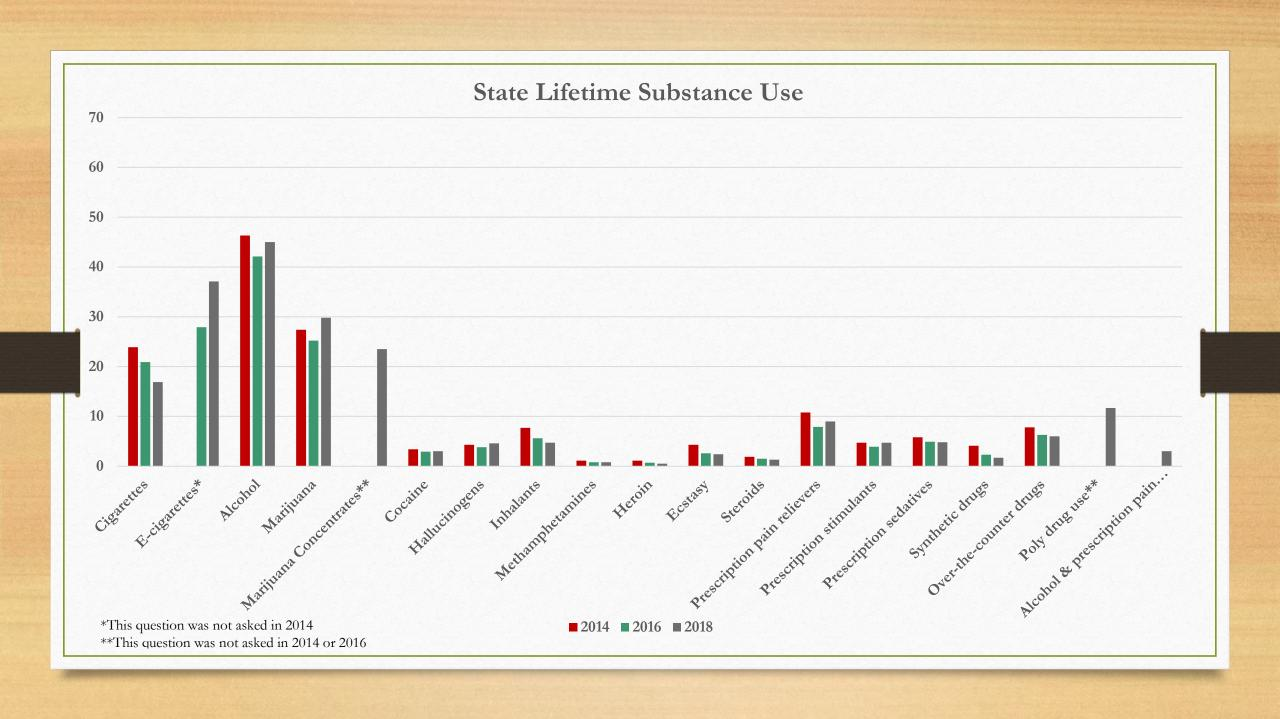


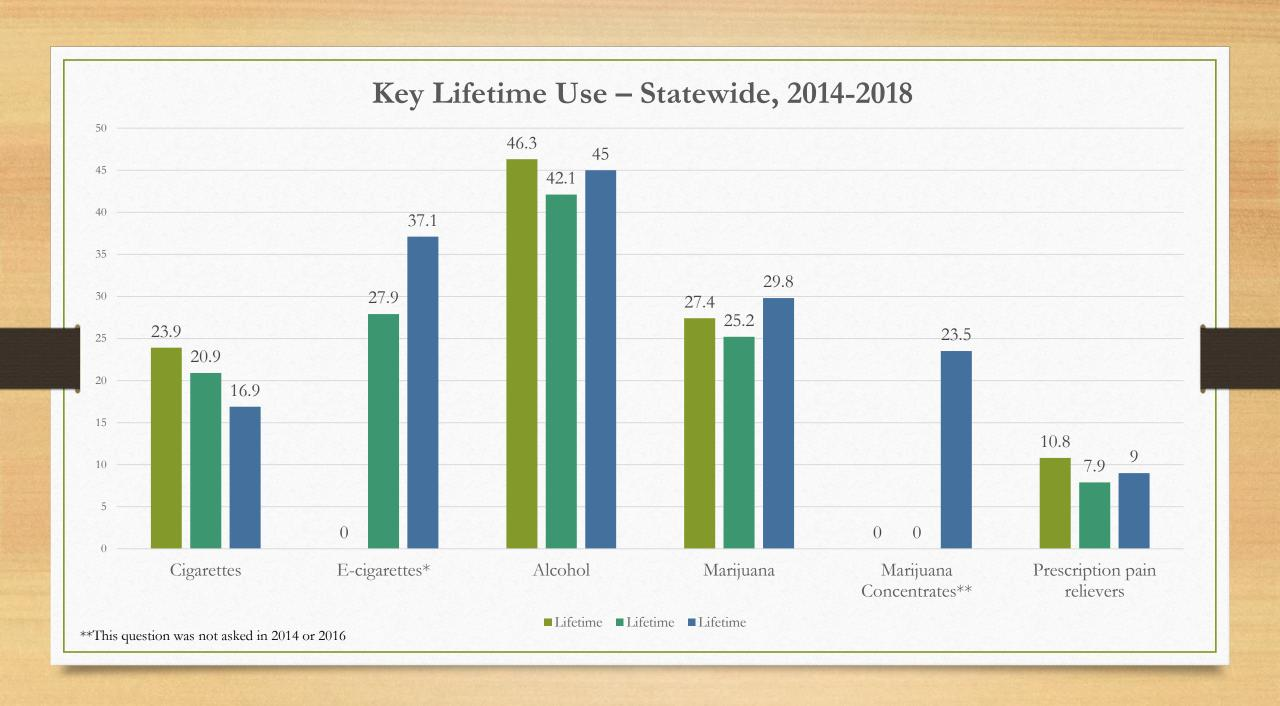


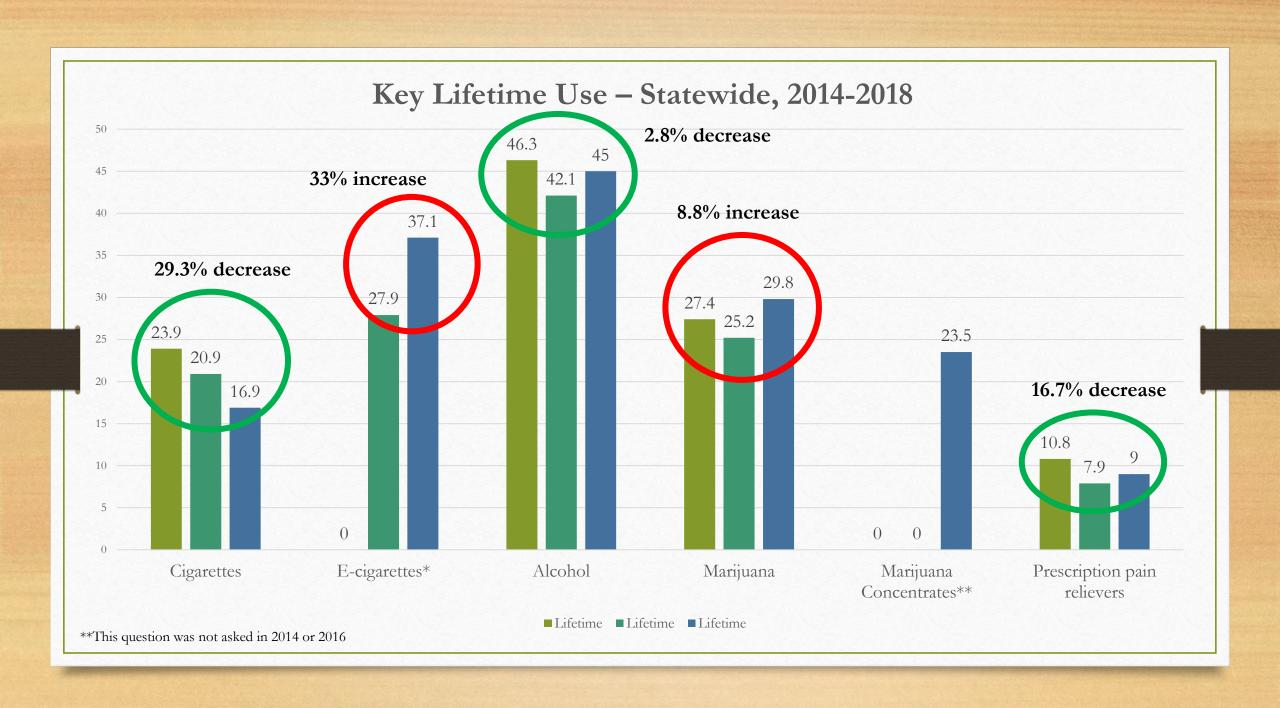


### 2018 Lifetime Use

By Substance





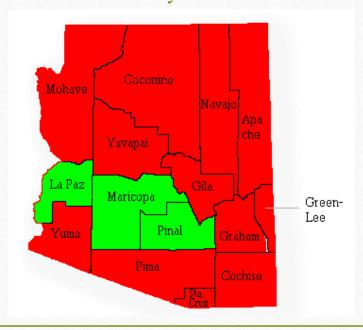


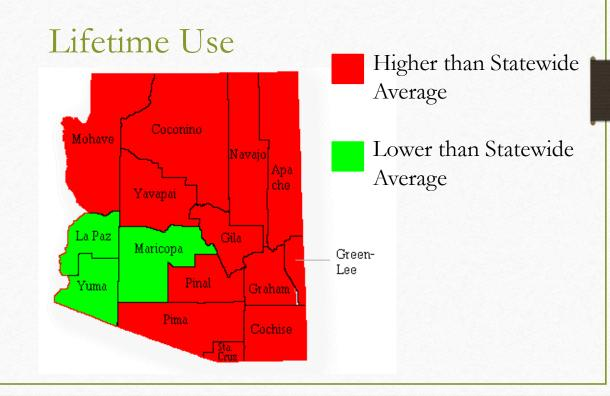
# 2018 Top Substances

Counties Compared to Statewide Average

#### Cigarette Use - Counties Compared to Statewide, 2018

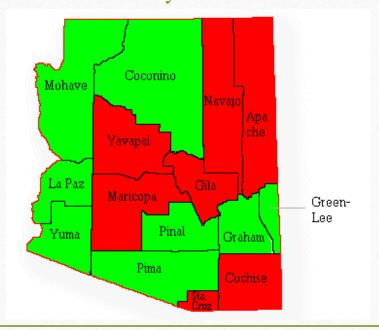
#### Past 30 Day Use

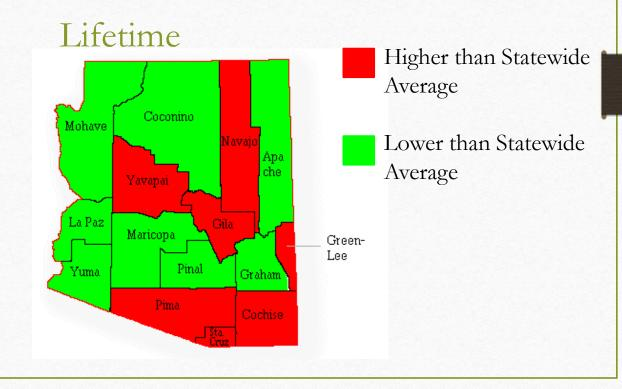




#### E-Cigarette Use – Counties Compared to Statewide, 2018

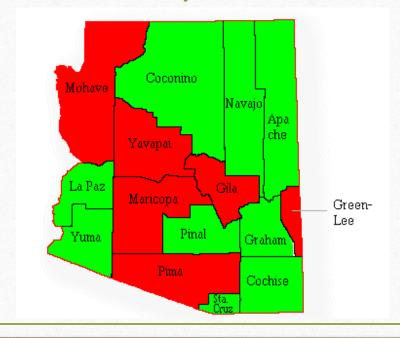
#### Past 30 Day





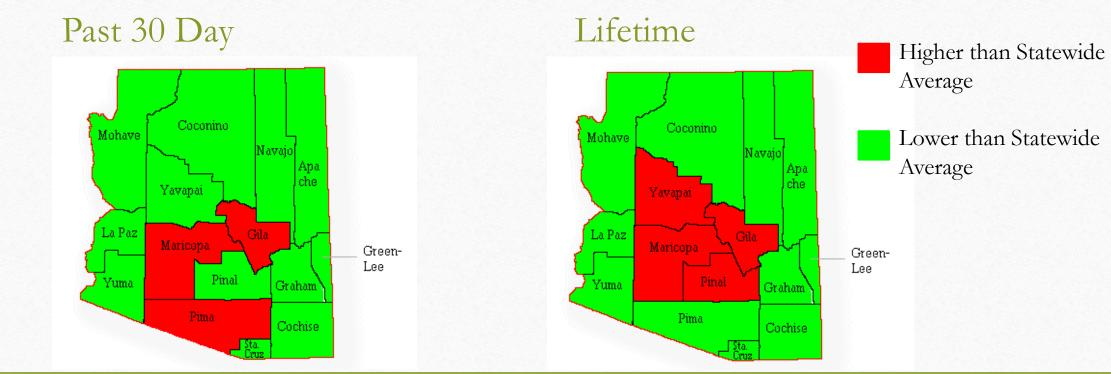
#### Marijuana Use - Counties Compared to Statewide, 2018

#### Past 30 Day



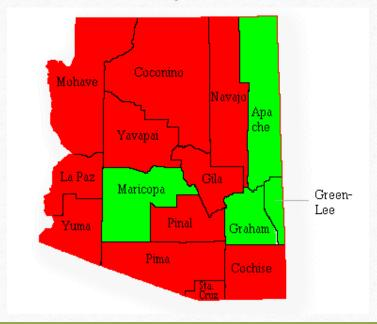
# Higher than Statewide Average Lower than Statewide Average La Paz Maricopa Gila Graham Pima Cochise Cochise

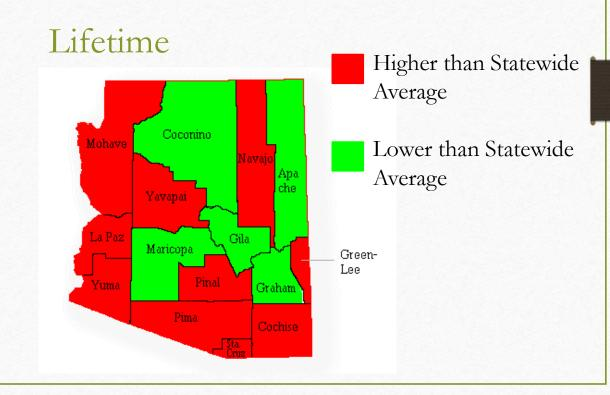
#### Marijuana Concentrate Use – Counties Compared to Statewide, 2018



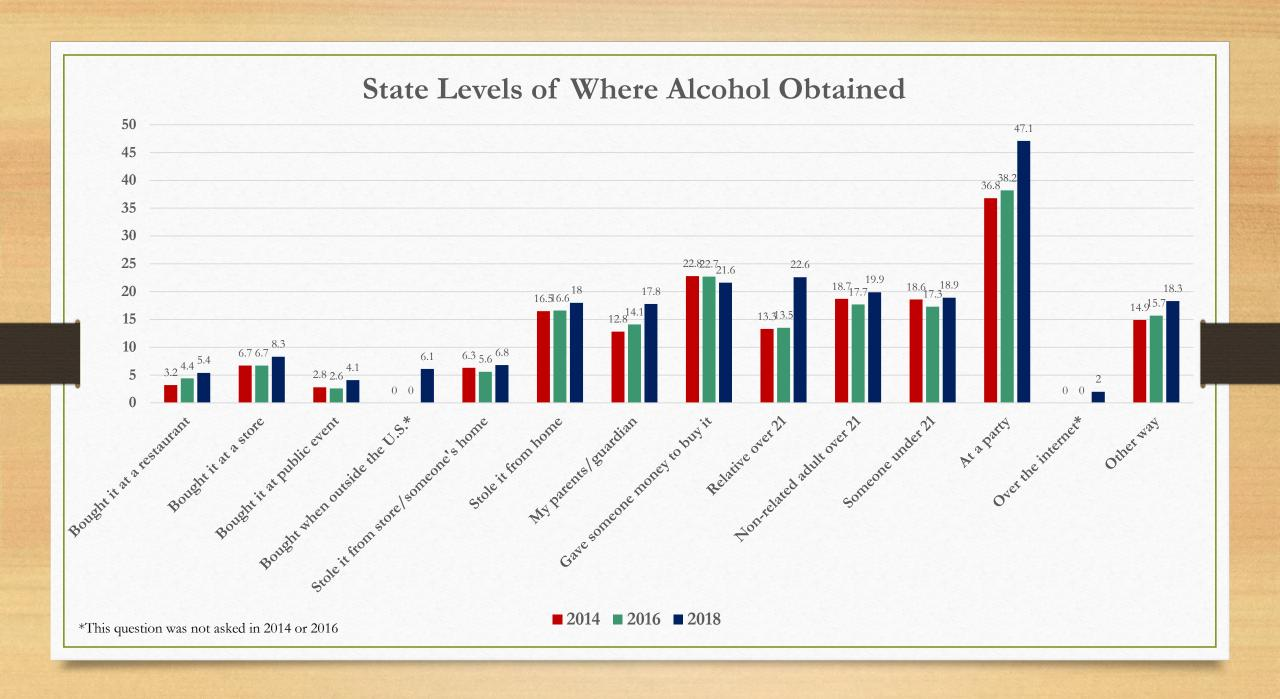
#### Prescription Pain Reliever Use - Counties Compared to Statewide, 2018

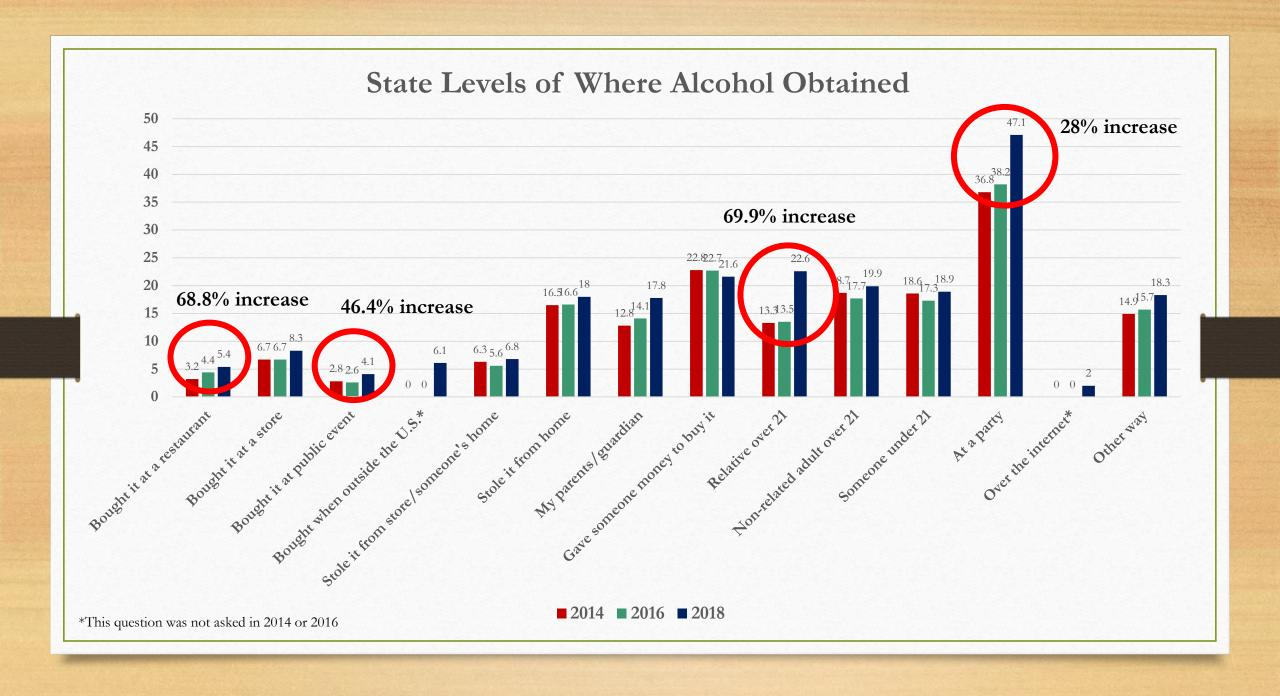
#### Past 30 Day

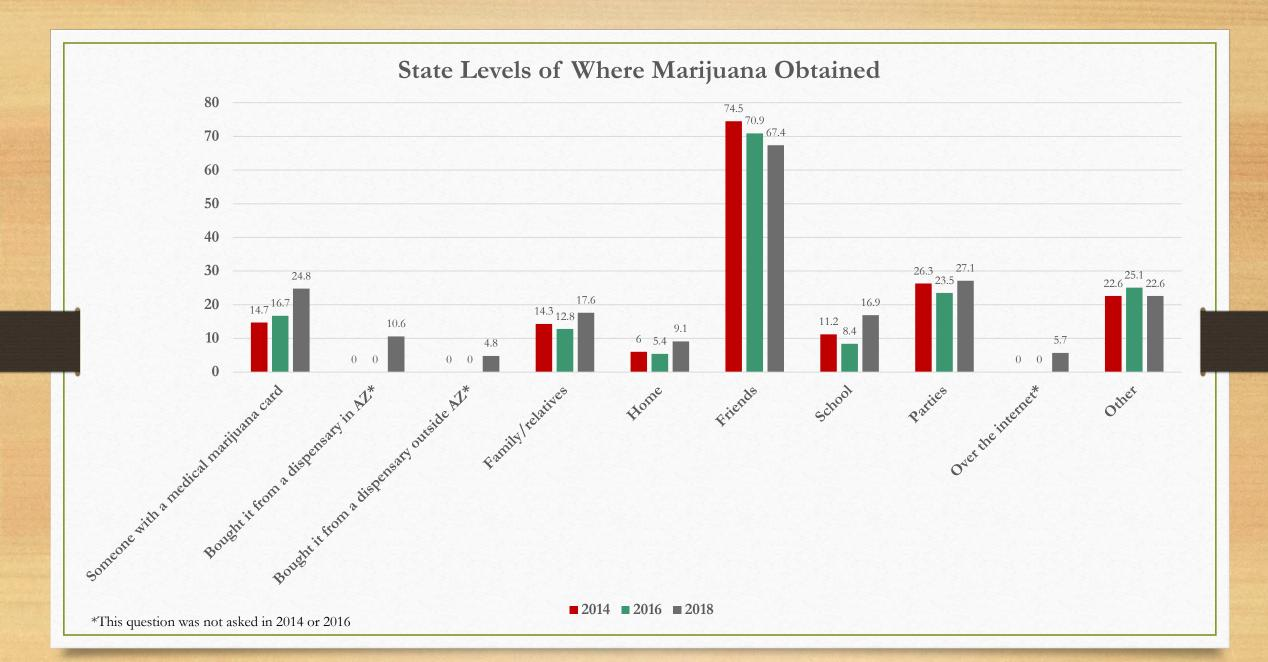


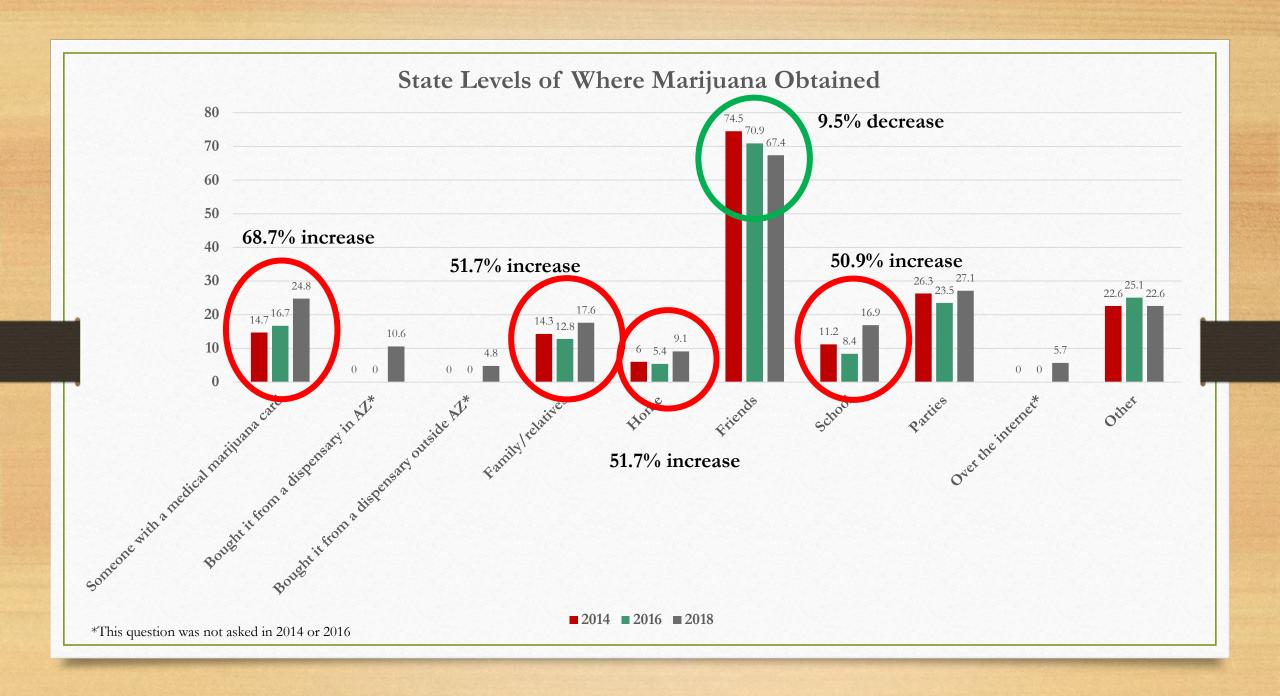




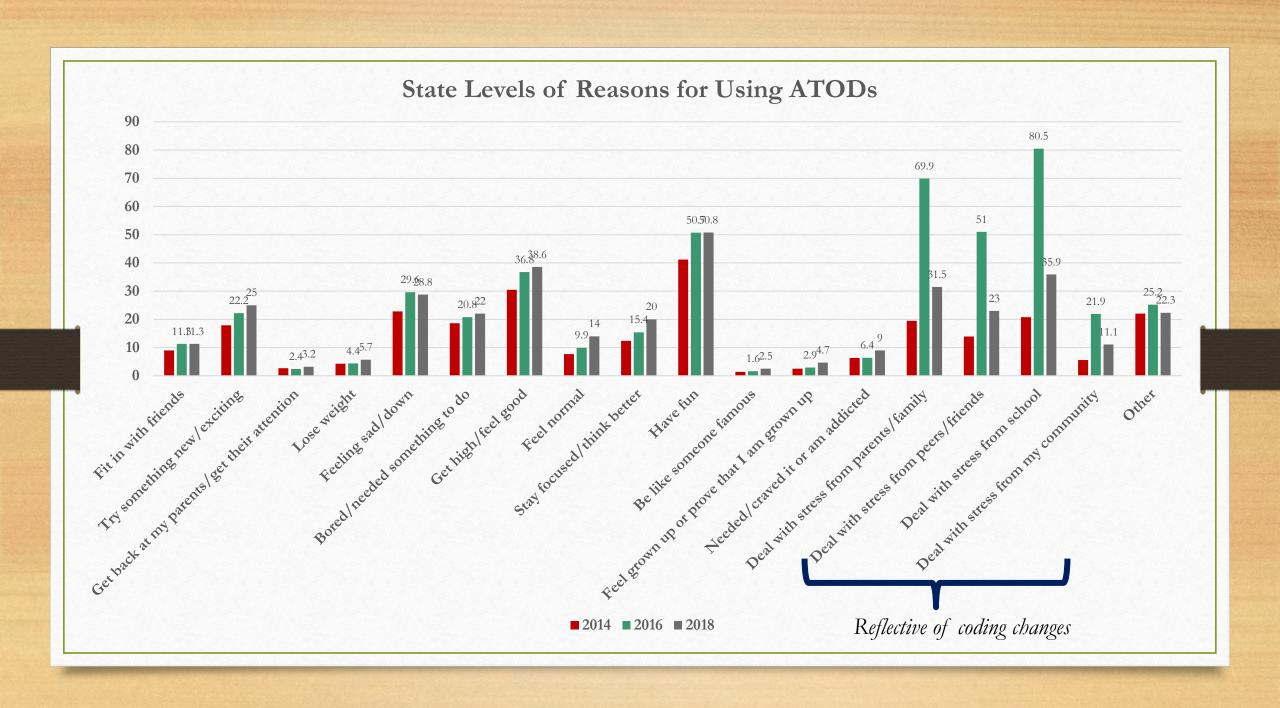








# Reasons for Using Substances



## Difference in 2016 vs 2018 Question Wording

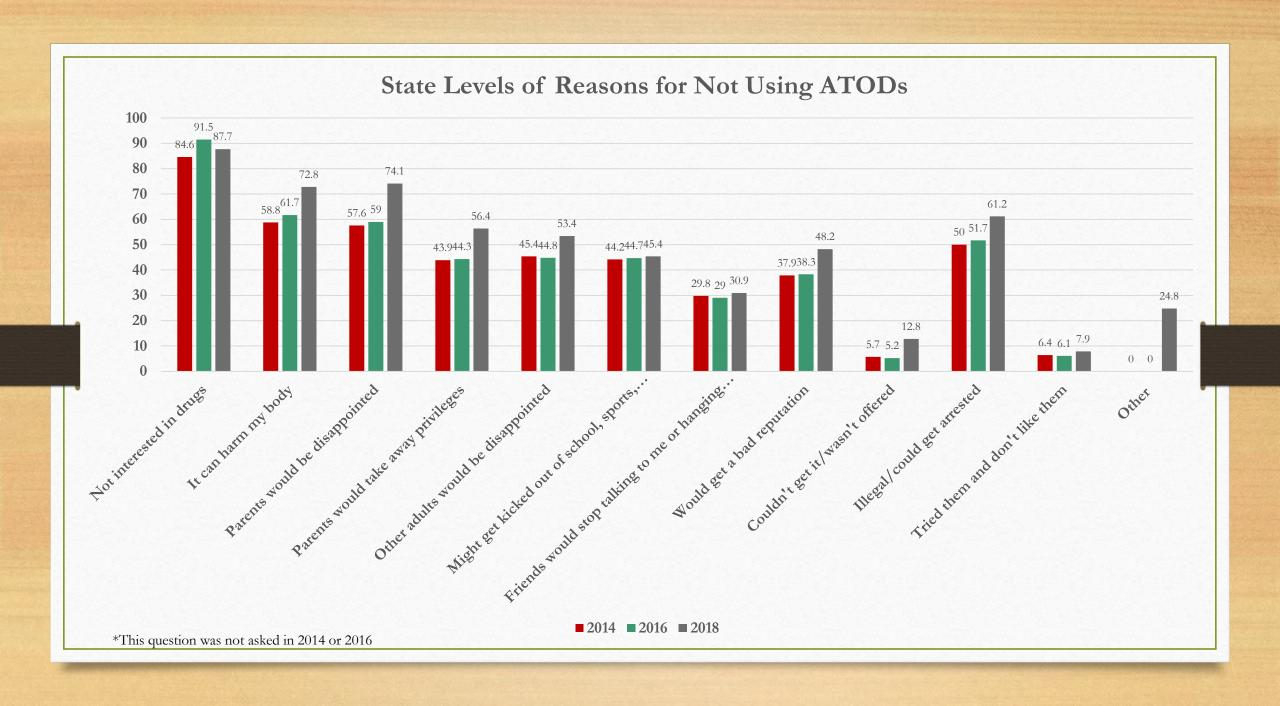
#### 2016 Instrument

- 104. If you used alcohol, tobacco, or other drugs in the past 30 days, please tell us about some of your reasons for using (Mark all that apply):
  - To fit in with my friends
  - To try something new or exciting
  - To get back at my parents or to get my parent's attention
  - To help me lose weight
  - To keep from feeling sad or down
  - I was bored and needed something to do
  - To get a high or to have a good feeling
  - To help me feel normal
  - To help me stay focused or think better
  - O To have fun
  - To be like an actor or musician/band that I admire
  - To feel more grown up or prove that I am grown up
  - I needed it, craved it, or am addicted
  - To deal with the stress in my life (Please mark all areas of stress that were related to your substance use below)
    - Parents/family
    - Peers/Friends (e.g., fighting with friends, getting bullied, dealing with rumors, etc.)
  - School
  - Community
  - Other

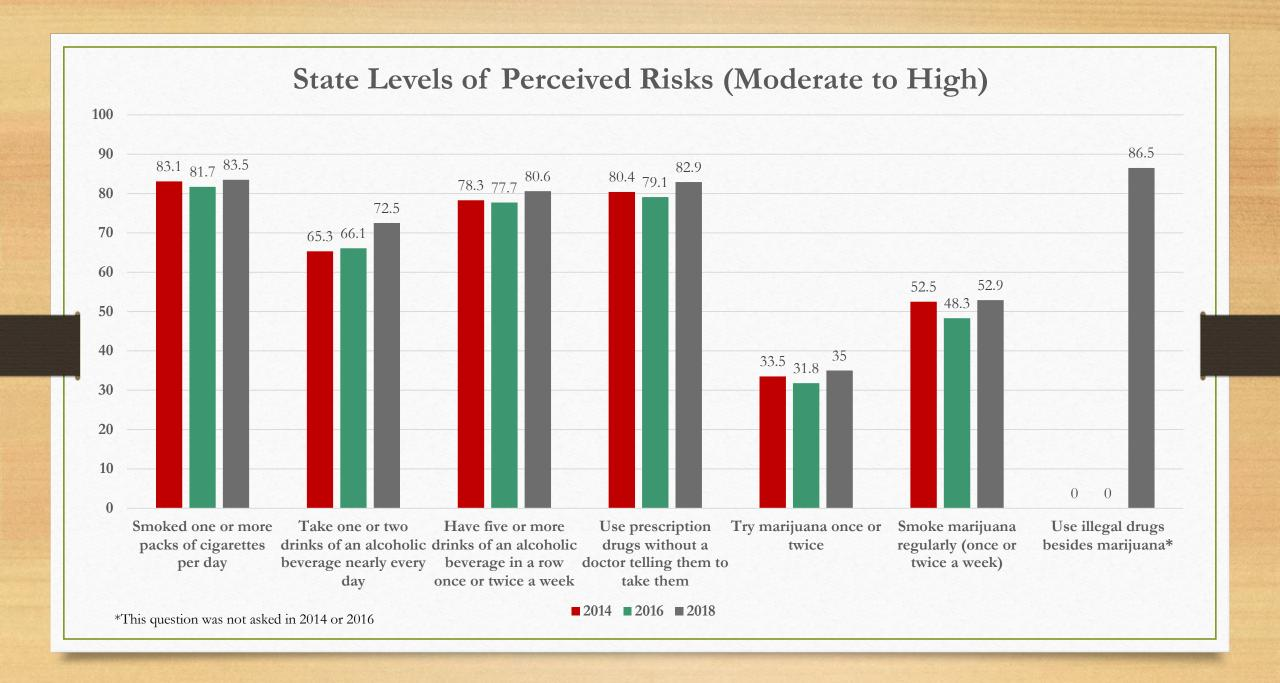
#### 2018 Instrument

- 123. During the <u>past 30 days</u>, if you <u>DID USE</u> tobacco, alcohol, prescription drugs, marijuana, or other illegal drugs, please tell us about some of your reasons for using (Mark all that apply):
  - Not applicable, I did not use in the past 30 days
  - Try something new and exciting
  - Háve fun
  - Bored and needed something to do
- Deal with the stress from my parents and family
- Deal with the stress from my peers and friends
- Deal with the stress from my school
- Deal with the stress from my community
- Needed it, craved it, or am addicted
- Stay focused or think better
- Get high or feel good
- Feel normal
- Feeling sad or down
- Lose weight
- Get back at my parents or get their attention
- Feel grown up or prove that I am grown up
- Be like someone famous
- Fit in with friends
- Other

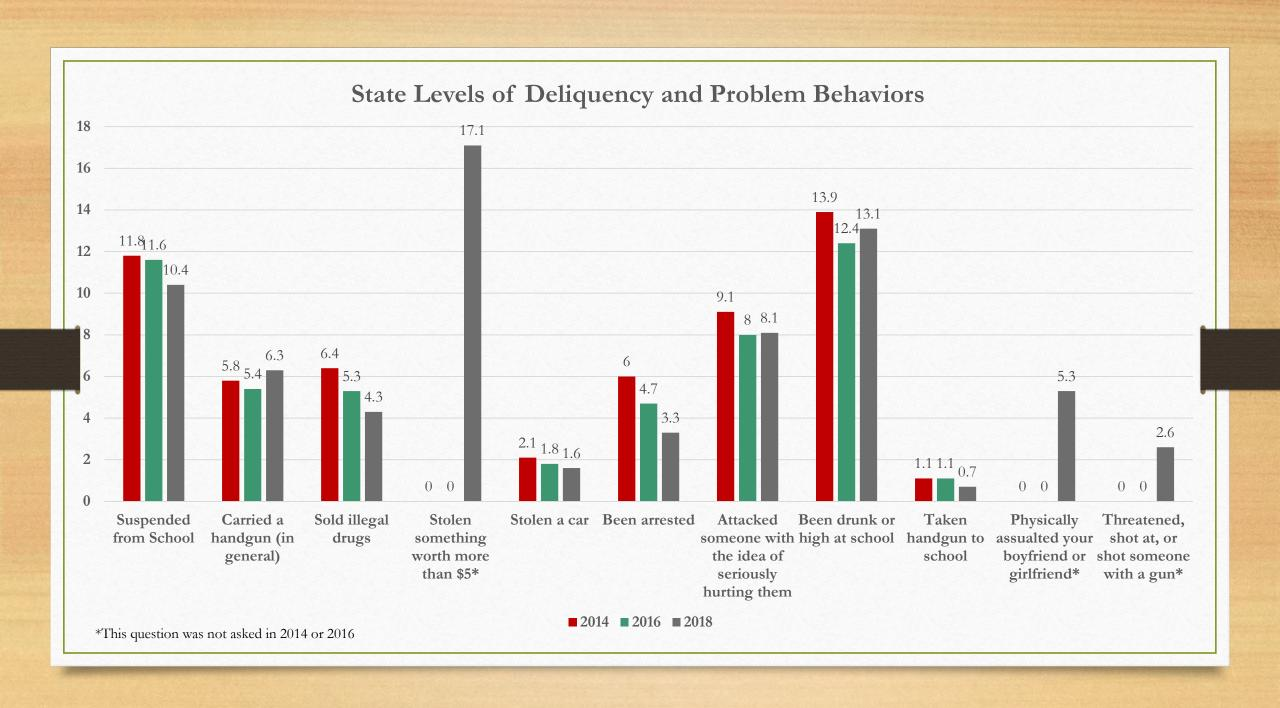
# Reasons for Not Using Substances

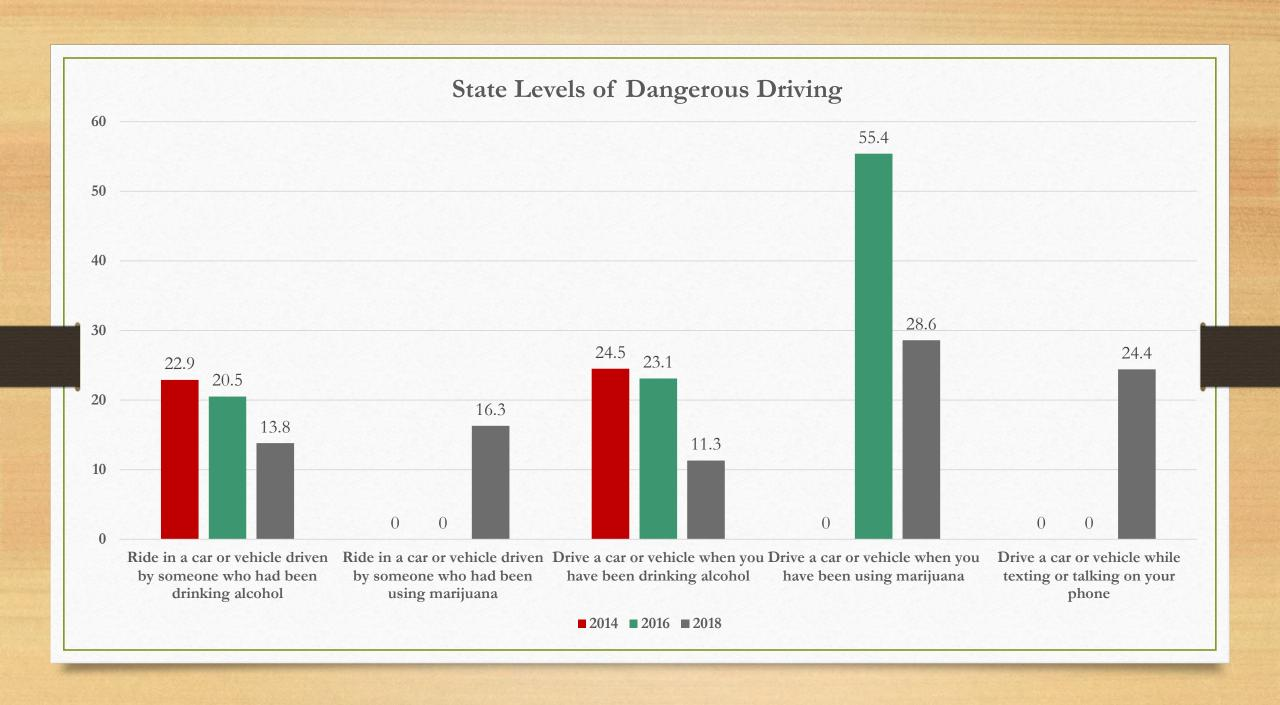






# Delinquency and Problem Behaviors





# Key Findings

- Overall use of substances is up, including both 30 day and lifetime
  - This is largely being driven by increases in e-cigarette and marijuana use
  - Use of all other substances is down
- Students report perceiving marijuana to be the least risky of all ATODs
- Dangerous driving behaviors are down
- There is still work to be done at the county level, especially in regards to cigarette and prescription pain reliever use

# How Can I Access AYS Data?

# Statistical Analysis Center

Overview

**Current Projects** 

**Arizona Youth Survey** 

**Community Data Portal** 

**Research Resources** 

The Arizona Youth Survey sample encompasses all 15 Arizona counties. From the collected data, individual county results are published in separate reports. To access a 2018 county report, click on the county from the list. Click here to view other SAC publications, including publications on the Arizona Youth Survey. If you would like your school to participate in the 2020 Arizona Youth Survey please fill out the school information form and sood it to our office.

If you would like to receive an individualized data request, please fill out the Data Request Form and send it to our office.

If you would like a member of the Statistical Analysis Center staff to present XYS data to your aroup, school, or organization, please fill out the <u>Presentation Request Form</u> and send it to our office.

For additional information regarding the Arizona Youth Survey please contact 602-364-1157 or AYS@azcjc.gov ...

#### 2018 County Profile Reports

Apache	Cochise	Coconino	Gila	Graham	Greenlee	La Paz	Maricopa
Mohave	Navajo	Pima	Pinal	Santa Cruz	Yavapai	Yuma	

### 2018 Arizona Youth Survey Documents

**Teacher Instructions** 

**Envelope Class Summary** 

School Survey Coordination Protocol

**AYS PowerPoint Information** 

FAQs about Validity

FAOs about AYS

Parent Letter & Permission Slip



AYS Recruitment Video

### **Reports & Presentations**

2018 Arizona Youth Survey State Report

2016 Arizona Youth Survey Trends Report

2016 Arizona Youth Survey State Report

#### **Survey Instruments**

2018 Arizona Youth Survey Instrument

2016 Arizona Youth Survey Instrument

2014 Arizona Youth Survey Instrument



### Statistical Analysis Center

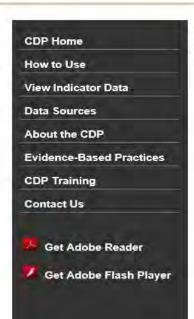
Overview

**Current Projects** 

Arizona Youth Survey

Community Data Portal

Research Resources



ACJC Home Page > SAC Community Data Portal

# **Arizona Community Data Portal**



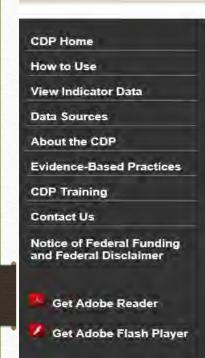
Indicator Browse

Indicator Search

Contextual Factor Search

The Community Data Portal web site was funded, in part, through a grant from the Bureau of Justice Statistics, Office of Justice Programs, U.S. Department of Justice. Neither the U.S. Department of Justice nor any of its components operate, control, are responsible for, or necessarily endorse, this web site (including, without limitation, its content, technical infrastructure, policies, and any services or tools provided).





ACJC Home Page > SAC Community Data Portal > Arizona Youth Survey

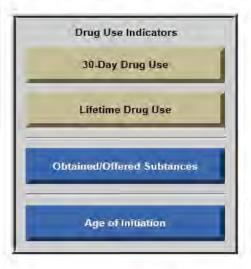
### Arizona Youth Survey

The AYS is a biennial survey of 8th, 10th, and 12th grade students enrolled in publicly-funded schools in Arizona. The survey contains questions about risk and protective factors, drug use, and delinquency among other topics. This survey and the data it produces provide policymakers and practicioners with the information needed to engage in data-driven decision making.

#### PLEASE NOTE:

Due to changes in analytical methods, we caution the comparison of 2016 data to data obtained from AYS reports published in 2014 and prior. Data available in the CDP has been updated to reflect the changes in methodology.

#### Please select from the following list of topics:







NOTE: Primary Care Area data available in tan-highlighted indicators.





# Thank you!

• For more information on the Arizona Youth Survey, please contact:



# Catie Clark, PhD

Director, Statistical Analysis Center Arizona Criminal Justice Commission 1110 W. Washington, Suite 230, Phoenix, AZ 85007 O (602) 364-1158 | C (602) 350-6002 | F (602) 364-1175

www.azcjc.gov

Our mission is to continuously address, improve, sustain and enhance public safety in the State of Arizona through the coordination, cohesiveness, and effectiveness of the Criminal Justice System

Or AYS@azcjc.gov

http://azcjc.gov/content/arizona-youth-survey